Church Avenue Medical Group

Wednesday, July 08, 2020

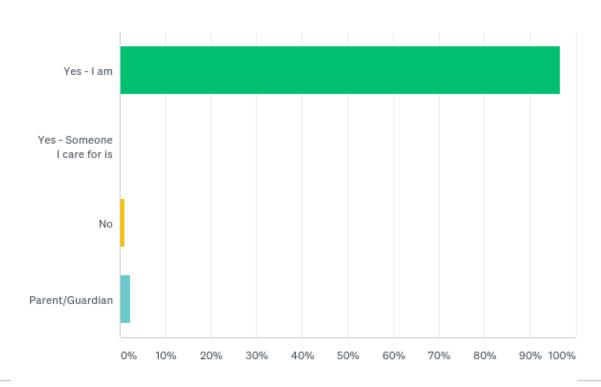
90

Total Responses

Date Created: Tuesday, February 11, 2020

Complete Responses: 90

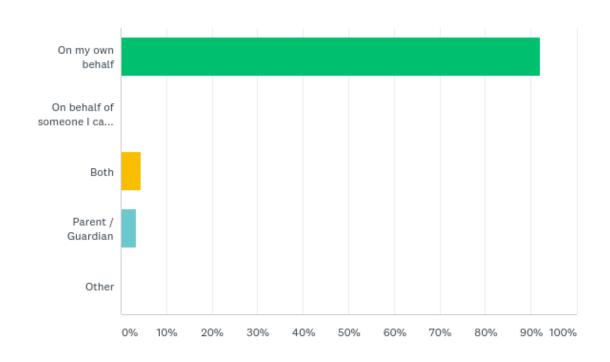
Q1: Are you, or someone you care for, registered with Church Avenue Medical Group?



Q1: Are you, or someone you care for, registered with Church Avenue Medical Group?

| ANSWER CHOICES | RESPONSES |
|-----------------------------|------------------|
| Yes - I am | 96.67% 87 |
| Yes - Someone I care for is | 0.00% |
| No | 1.11% |
| Parent/Guardian | 2.22% 2 |
| TOTAL | 90 |

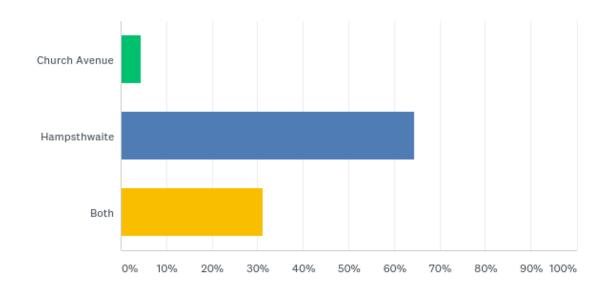
Q2: Are you completing this survey as a patient or a carer of someone who is a patient at Church Avenue Medical Group?



Q2: Are you completing this survey as a patient or a carer of someone who is a patient at Church Avenue Medical Group?

| ANSWER CHOICES | RESPONSES |
|---------------------------------|------------------|
| On my own behalf | 92.13% 82 |
| On behalf of someone I care for | 0.00% |
| Both | 4.49% 4 |
| Parent / Guardian | 3.37% 3 |
| Other | 0.00% |
| TOTAL | 89 |

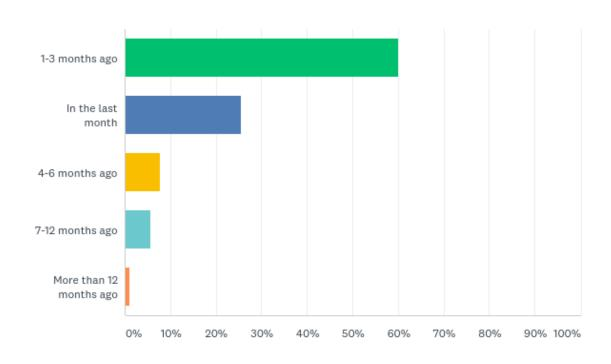
Q3: Where do you normally go for your appointments



Q3: Where do you normally go for your appointments

| ANSWER CHOICES | RESPONSES | |
|----------------|-----------|----|
| Church Avenue | 4.44% | 4 |
| Hampsthwaite | 64.44% | 58 |
| Both | 31.11% | 28 |
| TOTAL | | 90 |

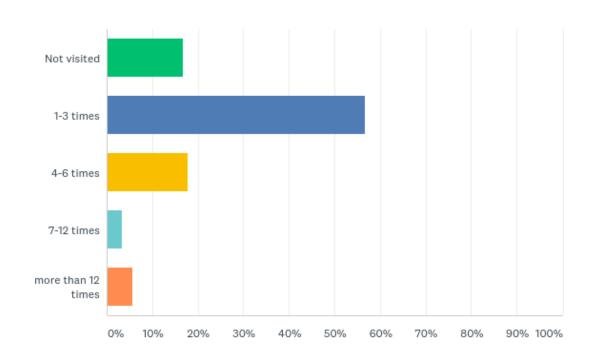
Q4: When did you last visit one of the surgeries? (if you visited the practice today do not count this in your response)



Q4: When did you last visit one of the surgeries? (if you visited the practice today do not count this in your response)

| ANSWER CHOICES | RESPONSES |
|-------------------------|------------------|
| 1-3 months ago | 60.00% 54 |
| In the last month | 25.56% 23 |
| 4-6 months ago | 7.78 % 7 |
| 7-12 months ago | 5.56 % 5 |
| More than 12 months ago | 1.11% |
| TOTAL | 90 |

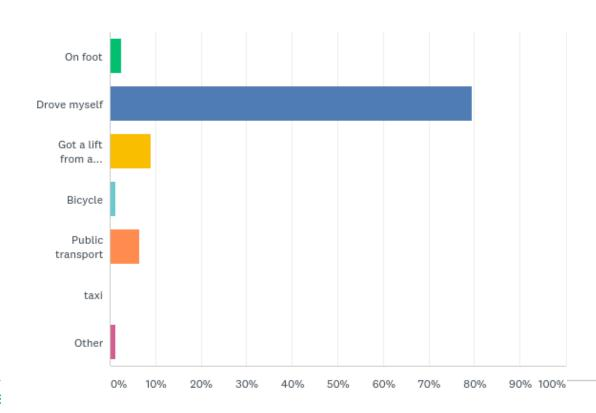
Q5: Thinking about the last 12 months, how often have you visited the surgery at Church Avenue?



Q5: Thinking about the last 12 months, how often have you visited the surgery at Church Avenue?

| ANSWER CHOICES | RESPONSES |
|--------------------|-------------------|
| Not visited | 16.67% 15 |
| 1-3 times | 56.67 % 51 |
| 4-6 times | 17.78% 16 |
| 7-12 times | 3.33% 3 |
| more than 12 times | 5.56 % 5 |
| TOTAL | 90 |

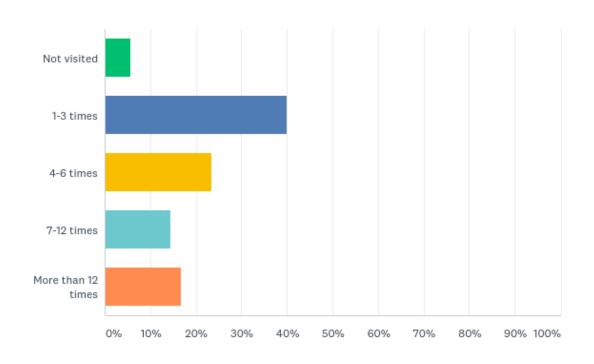
Q6: If you attended Church Avenue, how did you get there?



Q6: If you attended Church Avenue, how did you get there?

| ANSWER CHOICES | RESPONSES |
|-----------------------------------|-------------------|
| On foot | 2.56% 2 |
| Drove myself | 79.49 % 62 |
| Got a lift from a friend/relative | 8.97% 7 |
| Bicycle | 1.28% |
| Public transport | 6.41% 5 |
| taxi | 0.00% |
| Other | 1.28% |
| TOTAL | 78 |

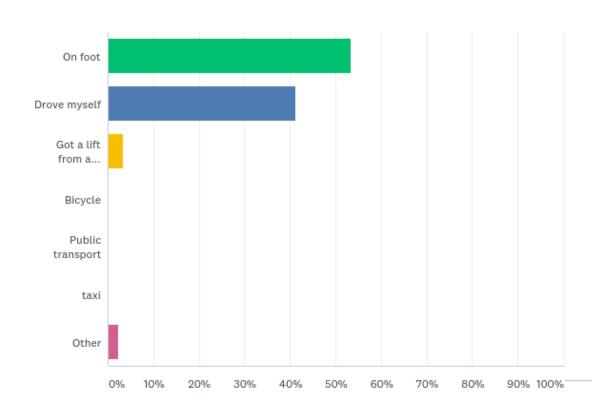
Q7: Thinking about the last 12 months, how often have you visited the surgery in Hampsthwaite?



Q7: Thinking about the last 12 months, how often have you visited the surgery in Hampsthwaite?

| ANSWER CHOICES | RESPONSES |
|--------------------|-------------------|
| Not visited | 5.56% 5 |
| 1-3 times | 40.00% 36 |
| 4-6 times | 23.33 % 21 |
| 7-12 times | 14.44% 13 |
| More than 12 times | 16.67 % 15 |
| TOTAL | 90 |

Q8: If you attended Hampsthwaite Branch Surgery, how did you get there?

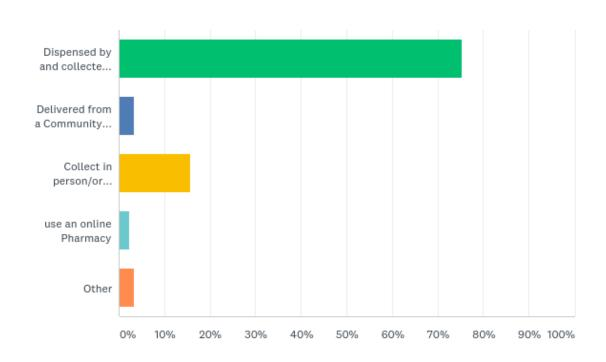




Q8: If you attended Hampsthwaite Branch Surgery, how did you get there?

| ANSWER CHOICES | RESPONSES |
|-----------------------------------|------------------|
| On foot | 53.33% 48 |
| Drove myself | 41.11% 37 |
| Got a lift from a friend/relative | 3.33 % 3 |
| Bicycle | 0.00% |
| Public transport | 0.00% 0 |
| taxi | 0.00% 0 |
| Other | 2.22% 2 |
| TOTAL | 90 |

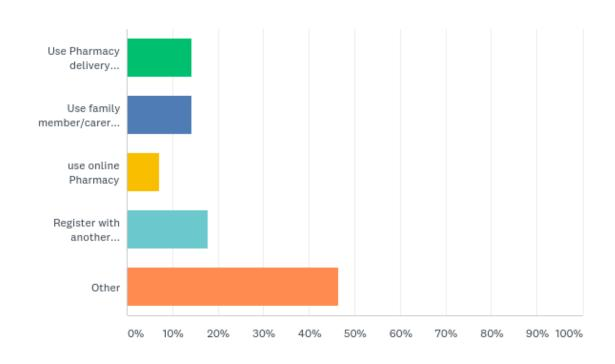
Q9: How do you normally obtain your medication?



Q9: How do you normally obtain your medication?

| ANSWER CHOICES | RESPON | SES |
|--|--------|-----|
| Dispensed by and collected from Hampsthwaite Branch Surgery | 75.28% | 67 |
| Delivered from a Community Pharmacy | 3.37% | 3 |
| Collect in person/or nominated representative from a community Pharmacy | 15.73% | 14 |
| use an online Pharmacy | 2.25% | 2 |
| Other | 3.37% | 3 |
| TOTAL | | 89 |

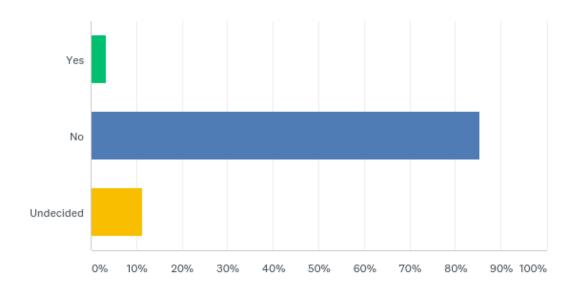
Q10: If Hampsthwaite Branch Surgery closes how will you obtain your medicine?



Q10: If Hampsthwaite Branch Surgery closes how will you obtain your medicine?

| ANSWER CHOICES | RESPON | SES |
|--|--------|-----|
| Use Pharmacy delivery service | 14.29% | 12 |
| Use family member/carer to collect your medication from a Community Pharmacy | 14.29% | 12 |
| use online Pharmacy | 7.14% | 6 |
| Register with another dispensing Practise | 17.86% | 15 |
| Other | 46.43% | 39 |
| TOTAL | | 84 |

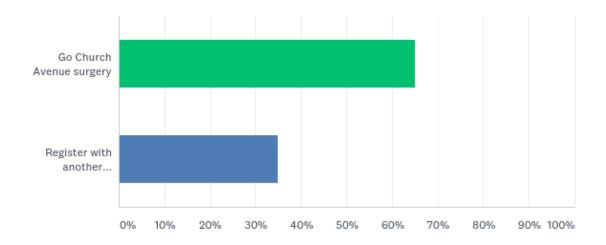
Q11: Do you agree with the proposal to close Hampsthwaite Branch Surgery



Q11: Do you agree with the proposal to close Hampsthwaite Branch Surgery

| ANSWER CHOICES | RESPONSES |
|----------------|------------------|
| Yes | 3.37 % 3 |
| No | 85.39% 76 |
| Undecided | 11.24% 10 |
| TOTAL | 89 |

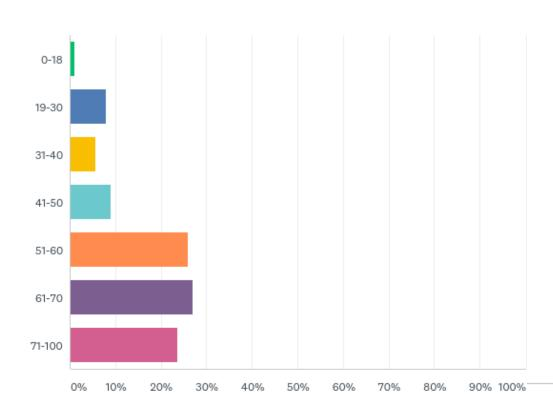
Q12: If Hampsthwaite Branch Surgery closes, how will you access GP services



Q12: If Hampsthwaite Branch Surgery closes, how will you access GP services

| ANSWER CHOICES | RESPONSES | |
|--------------------------------|-----------|----|
| Go Church Avenue surgery | 65.06% | 54 |
| Register with another practise | 34.94% | 29 |
| TOTAL | | 83 |

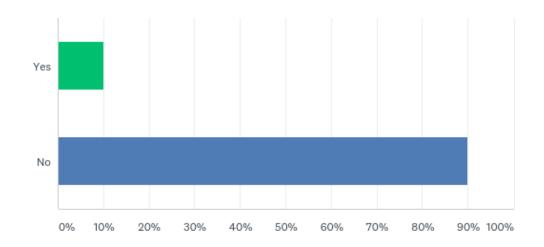
Q14: How old are you?



Q14: How old are you?

| ANSWER CHOICES | RESPONSES |
|----------------|-------------------|
| 0-18 | 1.12% |
| 19-30 | 7.87 % 7 |
| 31-40 | 5.62 % 5 |
| 41-50 | 8.99% 8 |
| 51-60 | 25.84 % 23 |
| 61-70 | 26.97 % 24 |
| 71-100 | 23.60 % 21 |
| TOTAL | 89 |

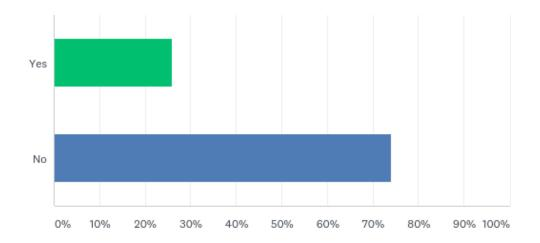
Q15: Do you consider yourself to be disabled?



Q15: Do you consider yourself to be disabled?

| ANSWER CHOICES | RESPONSES | |
|----------------|-----------|---|
| Yes | 10.11% | 3 |
| No | 89.89% 80 |) |
| TOTAL | 89 |) |

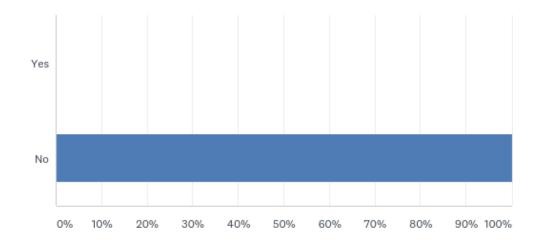
Q16: Do you look after, or give any help to a family member?



Q16: Do you look after, or give any help to a family member?

| ANSWER CHOICES | RESPONSES | |
|----------------|-----------|----|
| Yes | 25.84% | 23 |
| No | 74.16% | 66 |
| TOTAL | | 89 |

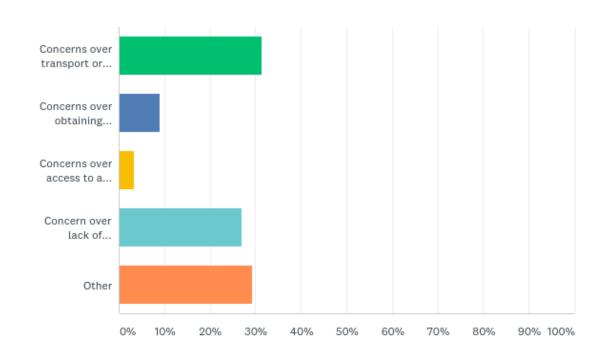
Q17: Are you pregnant or have given birth in the last 6 months?



Q17: Are you pregnant or have given birth in the last 6 months?

| ANSWER CHOICES | RESPONSES |
|----------------|------------|
| Yes | 0.00% |
| No | 100.00% 89 |
| TOTAL | 89 |

Q18: Please give your reason for disagreeing with the proposal to close Hampsthwaite Branch Surgery?



Q18: Please give your reason for disagreeing with the proposal to close Hampsthwaite Branch Surgery?

| ANSWER CHOICES | RESPONSES | |
|--|-----------|----|
| Concerns over transport or mobility problems | 31.46% | 28 |
| Concerns over obtaining medication | 8.99% | 8 |
| Concerns over access to a specific GP | 3.37% | 3 |
| Concern over lack of appointments | 26.97% | 24 |
| Other | 29.21% | 26 |
| TOTAL | | 89 |